Project

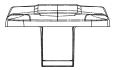
Type

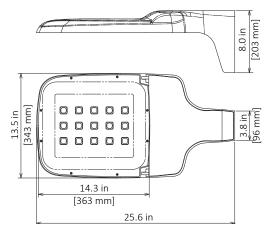
Catalog No.

ARIETA® 13 Architectural LED Area Luminaire AR13 M2 Series Specification Data Sheet

Luminaire Data

Weight 15.4 lbs [7 kg] **EPA** 0.47 ft²





Ordering Information

Sample Catalog No. AR13 6M2 MV NW 5 BK 700 MSL3

Product	LED Code	Voltage	Nominal Color Temperature	Distribution	Finish ¹	Drive Current Code ²	Options	
AR13	4M2 6M2 10M2 15M2 18M2 20M2	MV 120-277V HV 347-480V	WW 3000K NW 4000K CW 5000K	2 Type 2 3 Type 3 4 Type 4 5 Type 5	BK Black DB Dark Bronze (RAL6022) DB1 Dark Bronze (RAL8019) WH White GY Gray NA Natural Aluminum	350 530 700	HSS³ House Side Shield (Factory Installed) FDC⁴ Fixed Drive Current FFA⁵ Full Field Adjustability PCR⁶ NEMA Photocontrol Receptacle PCR7⁶ ANSI 7-wire Photocontrol Receptacle PCR7-CR³ Control Ready 7-wire Photocontrol Receptacle MSL7³ Motion Sensor with L7 Len MSL3³ Motion Sensor with L3 Len PND1⁰ Part-Night Dimming PND2⁰ Part-Night Dimming PND3⁰ Part-Night Dimming PND3⁰ Part-Night Dimming ORR Optics Rotated Right ORL Optics Rotated Left WL Utility Wattage Label	

Notes:

- 1 Black, Dark Bronze, White, Gray, or Natural Aluminum standard. DB (RAL6022) is our original dark bronze. DB1 (RAL8019) is a new dark bronze option. Consult factory for other finishes. See page 2 for specifications.
- 2 Specified drive current code is the factory set maximum drive current. Field adjustable current selector enables standard dimming to lower wattage drive currents only. Consult factory if wattage limits require a special drive current
- 3 Flush mounted shield factory installed, also available for field installion. House Side Shield cuts light off at 1/2 mounting height behind luminaire.
- 4 Non-field adjustable drive current. Specify 350mA, 530mA or 700mA setting.
- 5 The FFA option enables full field adjustability from the specified drive current code to all drive currents available. This option is not DLC qualified.
- 6 Field adjustable current selector included to enable standard dimming to lower wattage drive currents only. Field changeable connectors included to enable connection to PCR7 (wireless node dimming is disable d by default).
- 7 Control-ready wired at factory for wireless node dimming. Supplied at maximum drive current. If lower drive current is required, consult factory.
- 8 Motion Sensor available with MV. See L7 or L3 Lens coverage details on page 5. Consult factory for MS specified with ANSI 7-wire Photocontrol Receptacle. PCR option is required for On/Off control using light detection.
- 9 For PND profile options see page 6. Only available with MV (120-277V).
- 10 Specify Color (GY, DB, DB1, BK, WH, NA)
- 11 Specify MV (120-277V) or HV (347V or 480V)

Accessories* HSSAR13^{3,10} House Side Shield RPA¹⁰ Round Pole Adapter **PTF1**¹⁰ Square Pole Top Fitter Single PTF210 Square Pole Top Fitter Twin at 180° **PTF4**¹⁰ Square Pole Top Fitter Quad **WM**¹⁰ Wall Mount **BSK** Bird Deterrent Spider Kit $LLPC^{11}$ Long-Life Twist Lock Photocontrol SC Twist Lock Shorting Cap Motion Sensor Configuration Tool FSIR100





^{*}Accessories are ordered separately and not to be included in the catalog number



Luminaire Specifications

Housing

Die cast aluminum housing with universal mounting design allows for attachment to existing pole without redrilling for retrofit applications. Aluminum housing provides passive heat-sinking of the LEDs and has upper surfaces that shed precipitation. Mounting provisions meet 3G vibration per ANSI C136.31-2010 Normal Application, Bridge & Overpass. Electrical components are accessed without tools and are mounted on removable power door.

Light Emitting Diodes

Hi-flux/Hi-power white LEDs produce a minimum of 90% of initial intensity at 100,000 hours of life based on IES TM-21. LEDs are tested in accordance with IES LM-80 testing procedures. LEDs have correlated color temperature of 3000K (WW), 4000K (NW), or 5000K (CW) and 70 CRI minimum. LEDs are 100% mercury and lead free.

Field Adjustability

LED drive current can be changed in the field to adjust light output for local conditions (not available with PCR7-CR option). The specified drive current code will be the factory set maximum drive current and field adjustments can only be made to available lower wattage drive currents. Select the FFA option if full field adjustability to all available drive currents (700mA max) is desired. The FFA option is not DLC qualified.

Quality Control

Every luminaire is performance tested before and after a 2-hour burn-in period. Assembled in the USA.

Optical Systems

Micro-lens optical systems produce IESNA Type 2, Type 3, Type 4 or Type 5 distributions and are fully sealed to maintain an IP66 rating. Luminaire produces 0% total lumens above 90° (BUG Rating, U=0). Optional house side shield (HSS) cuts light off at 1/2 mounting height behind luminaire. Optics may be rotated right or left with options ORR/ORL, respectively.

Electrical

Rated life of electrical components is 100,000 hours. Uses isolated power supply that is 1-10V dimmable. Power supply is wired with quick-disconnect terminals. Power supply features a minimum power factor of .90 and <20% Total Harmonic Distortion (THD). EMC meets or exceeds FCC CFR Part 15. Terminal block accommodates 6 to 14 gauge wire. Surge protection complies with IEEE/ANSI C62.41 Category C High, 20kV/10kA and ANSI C136.2-2015, 20kV/10kA.

Controls

3-Wire photocontrol receptacle (PCR) is available. ANSI C136.41 7-wire (PCR7) photocontrol receptacles are available. All photocontrol receptacles have tool-less rotatable bases. Wireless control module is provided by others.

Finish

Housing receives a fade and abrasion resistant polyester powder coat finish with 3.0 mil nominal thickness. Finish tested to withstand 5000 hours in salt spray exposure per ASTM B117. Finish meets scribe creepage rating 8 per ASTM D1654. Finish tested 500 hours in UV exposure per ASTM G154 and meets ASTM D523 gloss retention.

Listings/Ratings/Labels

Luminaires are UL listed for use in wet locations in the United States and Canada. International Dark Sky Association listed. Luminaire is qualified to operate at ambient temperatures of -40°C to 40°C.

Photometry

Luminaires photometrics are tested by certified independent testing laboratories in accordance with IES LM-79 testing procedures.

Warranty

10-year limited warranty is standard on luminaire and components. 5-year limited warranty on luminaires and components with a motion sensor.

Standards

Luminaire complies with:

ANSI: C136.2, C136.3, C136.10, C136.13, C136.15, C136.22, C136.31, C136.35, C136.37, C136.41, C62.41, C78.377, C82.77

Other: FCC 47 CFR, IEC 60598, ROHS II, UL 1449,

UL 1598

Color Specifications

Order Code	Color	RAL#	Pantone Equivalent	
GY	Gray	7040	429C	
ВК	Black	9004	426C	
DB	Dark Bronze	6022	BLACK 2C	
DB1	Dark Bronze	8019	412	
WH	White	9003	11-0601	
NA	Natural Aluminum	9006	N/A	



Performance Data 3000K (WW)

ata nominal. IES files are available at leotek.com.			Type 2, 3, 4		Type 5	
LED Code	Current Code	System Wattage (W)	Delivered Lumens (Lm) ¹	Efficacy (Lm/W)	Delivered Lumens (Lm) ¹	Efficacy (Lm/W)
	350	20	2000	100	1930	96
4M2	530	28	2720	97	2630	94
	700	36	3410	94	3300	91
	350	29	2930	101	2750	95
6M2	530	41	4110	99	3860	93
	700	54	5040	94	4950	92
	350	41	4600	112	4500	109
10M2	530	63	6700	106	6600	104
	700	87	8500	97	8400	96
	350	63	7400	117	7300	116
15M2	530	90	9600	107	9500	106
	700	124	12900	104	12700	102
	350	81	9000	111	9100	112
18M2	530	122	12800	105	13000	107
	700	160	16400	103	16700	104
	350	84	10700	127	10800	129
20M2	530	132	15300	116	15500	117
	700	172	18200	106	18500	108

Notes:

Performance Data 4000K (NW) & 5000K (CW)

a nominal. IES files are available at leotek.com.			Type 2, 3, 4		Type 5	
LED Code	Current Code	System Wattage (W)	Delivered Lumens (Lm) ¹	Efficacy (Lm/W)	Delivered Lumens (Lm) ¹	Efficacy (Lm/W)
	350	20	2330	116	2290	114
4M2	530	28	3170	113	3110	111
	700	36	3990	111	3920	109
	350	29	3490	120	3480	120
6M2	530	41	4810	116	4850	117
	700	54	5980	111	5880	109
	350	41	5400	132	5300	129
10M2	530	63	7800	124	7700	122
	700	87	10000	115	9800	113
	350	63	8400	133	8300	132
15M2	530	90	11500	128	11300	126
	700	124	15000	121	14700	119
	350	81	9600	119	9700	120
18M2	530	122	13700	112	13900	114
	700	160	17500	109	17800	111
	350	84	10600	126	10800	129
20M2	530	132	15200	115	15500	117
	700	172	19500	114	19800	115

Notes:

1 Normal tolerance ± 10% due to factors including distribution type, LED bin variance, driver variance, and ambient temperatures.

¹ Normal tolerance ± 10% due to factors including distribution type, LED bin variance, driver variance, and ambient temperatures.



BUG Ratings: 3000K (WW)

All data nominal. IES files for all CCTs are available at leotek.com.

LED Code	Current Code	Type 2	Type 3	Type 4	Type 5
	350	B1 U0 G1	B1 U0 G1	B1 U0 G0	B1 U0 G0
4M2	530	B1 U0 G1	B1 U0 G1	B1 U0 G1	B2 U0 G0
	700	B1 U0 G1	B1 U0 G1	B1 U0 G1	B2 U0 G1
	350	B1 U0 G1	B1 U0 G1	B1 U0 G1	B2 U0 G0
6M2	530	B1 U0 G1	B1 U0 G1	B1 U0 G1	B2 U0 G1
	700	B1 U0 G1	B1 U0 G1	B1 U0 G1	B3 U0 G1
	350	B1 U0 G1	B1 U0 G1	B1 U0 G1	B2 U0 G1
10M2	530	B1 U0 G1	B1 U0 G1	B2 U0 G1	B3 U0 G1
	700	B2 U0 G2	B2 U0 G2	B2 U0 G2	B3 U0 G1
	350	B1 U0 G1	B1 U0 G2	B2 U0 G2	B3 U0 G1
15M2	530	B2 U0 G2	B2 U0 G2	B2 U0 G2	B3 U0 G2
	700	B2 U0 G2	B2 U0 G2	B3 U0 G2	B4 U0 G2
	350	B2 U0 G2	B2 U0 G2	B2 U0 G2	B3 U0 G2
18M2	530	B2 U0 G2	B2 U0 G2	B3 U0 G2	B4 U0 G2
	700	B2 U0 G2	B2 U0 G2	B3 U0 G2	B4 U0 G2
	350	B2 U0 G2	B2 U0 G2	B2 U0 G2	B3 U0 G2
20M2	530	B3 U0 G3	B2 U0 G2	B3 U0 G2	B4 U0 G2
	700	B3 U0 G3	B3 U0 G3	B3 U0 G2	B4 U0 G2

BUG Ratings: 4000K (NW) & 5000K (CW)

All data nominal. IES files for all CCTs are available at leotek.com.

LED Code	Current Code	Type 2	Type 3	Type 4	Type 5
	350	B1 U0 G1	B1 U0 G1	B1 U0 G0	B1 U0 G0
4M2	530	B1 U0 G1	B1 U0 G1	B1 U0 G1	B2 U0 G0
	700	B1 U0 G1	B1 U0 G1	B1 U0 G1	B2 U0 G1
	350	B1 U0 G1	B1 U0 G1	B1 U0 G1	B2 U0 G1
6M2	530	B1 U0 G1	B1 U0 G1	B1 U0 G1	B3 U0 G1
	700	B1 U0 G1	B1 U0 G1	B1 U0 G1	B3 U0 G1
	350	B1 U0 G1	B1 U0 G1	B1 U0 G1	B3 U0 G1
10M2	530	B2 U0 G2	B2 U0 G2	B2 U0 G2	B3 U0 G1
	700	B2 U0 G2	B2 U0 G2	B2 U0 G2	B3 U0 G2
	350	B2 U0 G2	B2 U0 G2	B2 U0 G2	B3 U0 G1
15M2	530	B2 U0 G2	B2 U0 G2	B2 U0 G2	B3 U0 G2
	700	B2 U0 G2*	B2 U0 G2	B3 U0 G2	B4 U0 G2
	350	B2 U0 G2	B2 U0 G2	B2 U0 G2	B3 U0 G2
18M2	530	B2 U0 G2	B2 U0 G2	B3 U0 G2	B4 U0 G2
	700	B3 U0 G3	B3 U0 G2*	B3 U0 G2	B4 U0 G2
	350	B2 U0 G2	B2 U0 G2	B2 U0 G2	B3 U0 G2
20M2	530	B2 U0 G2*	B2 U0 G2	B3 U0 G2	B4 U0 G2
	700	B3 U0 G3	B3 U0 G3	B3 U0 G3	B4 U0 G2

^{*} These BUG ratings are slightly different for 5000K (CW). Refer to IES files for actual CW rating.



Motion Sensor (Optional) Specifications

Description

Digital passive infrared luminaire integrated outdoor occupancy sensor provides high/low/off control based on motion detection. Initial setup and subsequent sensor adjustments are made using a handheld configuration tool. PCR option is required for On/Off control using light detection. Available with MV input voltage only.

Operation

Standard factory setting will dim the luminaire to 50% until motion is sensed and then it will power to 100%. When motion is not detected for five minutes, the luminaire will dim back to 50%. Ramp up and fade down times are adjustable, but initially set to NONE. The percent dimming and time durations may be field adjusted as required using FSIR-100 configuration tool. FSIR-100 user guide available at: www.wattstopper.com.

Optical System

Multi-cell, multi-tier Fresnel lens with a 360 degree view detects unobstructed motion within one mounting height, up to 20 ft. maximum (MSL3) or 40 ft. maximum (MSL7). Consult factory for higher mounting height requirements.

Finish

Sensor exterior ring and lens are white polycarbonate, UV and impact resistant.

Listings/Ratings

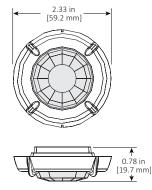
Sensor is TUV, UL and cUL listed, IP66 rated and CE compliant.


Warranty

5-year limited warranty on luminaires and components with a motion sensor.

Motion Sensor (Optional) Data

MSL3 Lens Dimensions

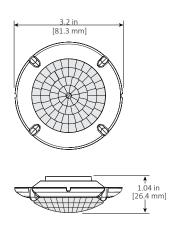






MSL3 Lens Coverage Side View

0
5
10
15
20
20 18 15 12 9 6 3 0 3 6 9 12 15 18 20

MSL7 Lens Dimensions









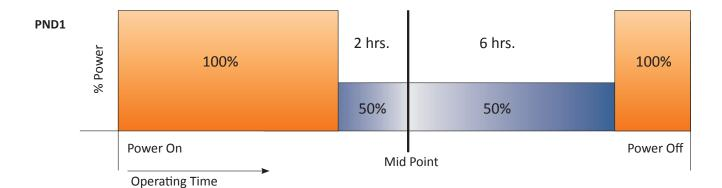
Part-Night Dimming Specifications

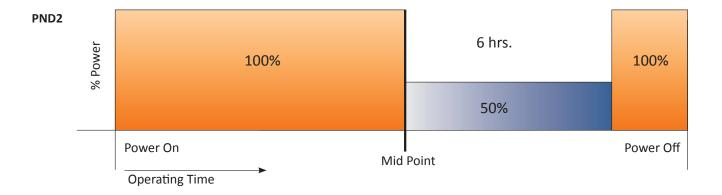
Description

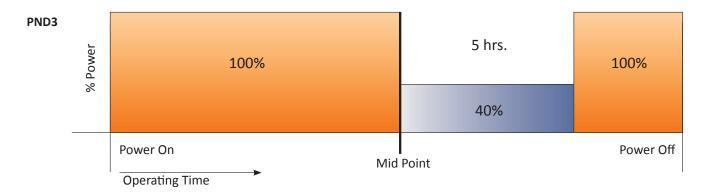
Arieta's Part-Night Dimming (PND) option enables significant energy savings by automatically dimming the luminaire during early morning hours when infrequent use is expected. Factory programmed dimming profiles automatically take into account seasonal changes based on geographical location by continuously monitoring the nighttime midpoint. This option is fully compatible with photocells and time clock devices, but is not field adjustable.

Operation

Based on the PND profile that is selected, the luminaire dims to the corresponding % power for the corresponding length of time (based on the nighttime mid-point) as shown below. Mid-point is continuously recalculated in the luminaire by monitoring the average length of time between when the light turns on (power on) and turns off (power off) over the previous two days. In effect, this functionality will take two days to initialize after installation before any dimming will occur. Power interruptions are ignored and do not affect the determination of mid-point. A motion sensor (MSL3 or MSL7) can be used with PND to temporarily override the dimming profile when motion is detected. Three factory programmed PND profiles are available for selection:



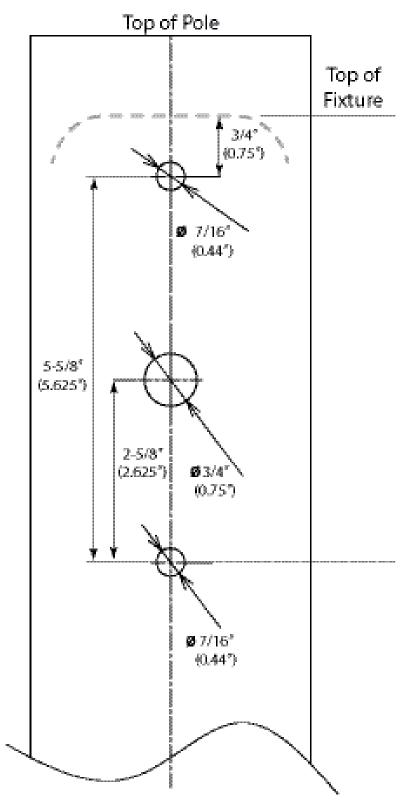






Pole Mount Drilling Dimensions for New Construction

For more details, consult the Arieta Instllation Guide



Mounting Pole Drilling Dimensions for New Construction